



Tema 2. Classroom expressions

Lengua I



Tema 2. Teacher's expressions

Come in, please.

Open / close your books.

Look at page (108) on your...

Listen to the teacher.

Work by yourself /with a partner / classmate.

Work in pairs. Work in groups (of three / four ...)

Read the instructions.


Choose the correct answer.

Take out a piece of paper.

Copy from the board.

Learn by heart.

Any questions?





Tema 2. Student's expression

How do you say...in English?
How do you write...?
Can you repeat (that), please?
Say it again, please.

Again please.

Can you lend me..., please?

I have a question...

I know.

I don'tknow, sorry.

I don't understand.

I didn't do homework, sorry.






Vocabulary

- 1. Stand up.
- 2. Go to the board.
- 3. Write your name.
- 4. Erase your name.
- 5. Sit down./Take your seat.
- 11. Listen to the question.
- 12. Raise your hand.
- 13. Give the answer.
- 14. Work in groups.
- 15. Help each other.
- 21. Take out a piece of paper.
- 22. Pass out the tests.
- 23. Answer the questions.
- 24. Check your answers.
- 25. Collect the tests.


- 6. Open your book.
- 7. Read page eight.
- 8. Study page eight.
- 9. Close your book.
- 10. Put away your book.
- 16. Do your homework.
- 17. Bring in your homework.
- 18. Go over the answers.
- 19. Correct your mistakes.
- 20. Hand in your homework.
- 26. Lower the shades.
- 27. Turn off the lights.
- 28. Turn on the projector.
- 29. Watch the movie.
- 30. Take notes.





CLASSROOM EXPRESSIONS How do you say...in English? I have a question... Come in, please. Listen to the conversation. Take out a piece of paper. How do you write...? I don't know, sorry. Open / close your books Repeat the conversation Copy from the board. I don't understand. Look at page (108) on your... Practice with a partner. Do homework. Can you repeat (that), please? Say it again, please. I didn't do homework, Listen to the teacher. Start your conversation. Stand up, please. sorry. Again please. Right! /That's right. Read the instructions. Put down your... Please repeat Can you lend me..., please?! Wrong /That's wrong. Work by yourself. Work with Choose the correct answer. Learn by heart. a partner. / classmate. What's this / that? This is... / That's correct! Work in pairs. Work in groups Check your answers (with a Any questions? That is... (of three / four ...) partner). What are these / those? Well done Listen and practice Write your name on your These are... /Those are... (notebook).





Lengua I

Study



1. Watch the following video. Listen and repeat the expressions.





Tema 2 Exercises

Lengua I

DO YOUR HOMEWORK - BE QUIET! - KNOCK ON THE DOOR - STOP CHATTING! - TAKE OUT YOUR BOOK / NOTEBOOK - LET'S PLAY A GAME - STAND UP - GO TO THE PRINCIPAL'S OFFICE - DON'T EAT! - KEEP THE PLACE CLEAN - GO TO THE BOARD - KEEP YOUR MOBILE IN YOUR SCHOOLBAG - DON'T CHEAT! - SIT DOWN - OPEN / CLOSE YOUR NOTEBOOK - RAISE YOUR HAND

2



3



4



5



6



/



8



Tema 2 Exercises

Lengua I

DO YOUR HOMEWORK - BE QUIET! - KNOCK ON THE DOOR - STOP CHATTING! - TAKE OUT YOUR BOOK / NOTEBOOK - LET'S PLAY A GAME - STAND UP - GO TO THE PRINCIPAL'S OFFICE - DON'T EAT! - KEEP THE PLACE CLEAN - GO TO THE BOARD - KEEP YOUR MOBILE IN YOUR SCHOOLBAG - DON'T CHEAT! - SIT DOWN - OPEN / CLOSE YOUR NOTEBOOK - RAISE YOUR HAND









13



14



15





Tema 2. Answer key

- 1.Go to the principal office
- 2. Stand up
- 3. Sit down
- 4. Be quiet
- 5. don't cheat
- 6. Go to the board
- 7. Take out your notebook
- 8. Open your notebook
- 9. keep your mobile in your schoolbag
- 10. Knock on the door
- 11. Raise your hand
- 12. Do your homework
- 13. Keep the place clean
- 14. don't eat
- 15. let's play a game





Material elaborado por:

Dra. Asunción Coutiño Clemente



Asesora del Autoacceso-USBI Veracruz acoutino@uv.mx